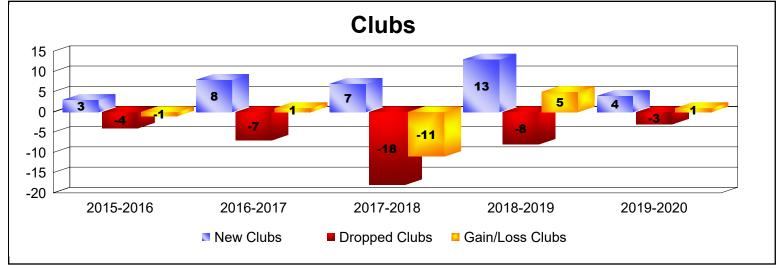
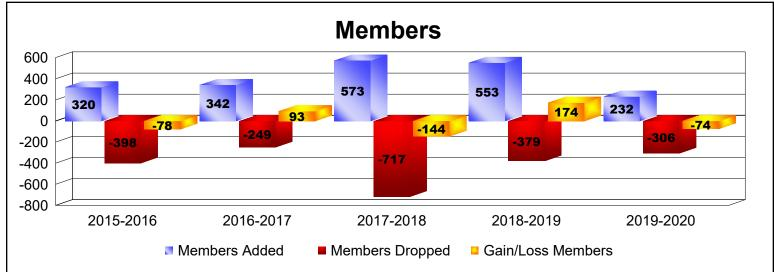
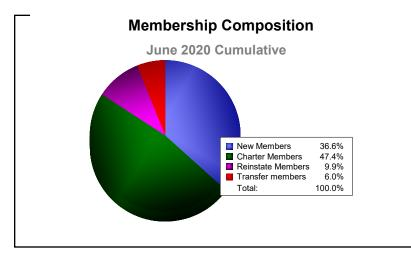
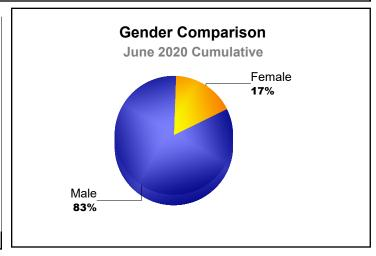
District 315B3 As of June 2020 Cumulative

Year	New Clubs	Dropped Clubs	Gain/ Loss Clubs	New Members	Charter Members	Reinstate Members	Transfer Members	Total Member Added	Total Members Dropped	Gain/ Loss Members
2015-2016	3	-4	-1	178	108	31	3	320	-398	-78
2016-2017	8	-7	1	137	193	10	2	342	-249	93
2017-2018	7	-18	-11	234	229	77	33	573	-717	-144
2018-2019	13	-8	5	173	297	73	10	553	-379	174
2019-2020	4	-3	1	85	110	23	14	232	-306	-74
Average	7	-8	-1	161	187	43	12	404	-410	-6









MBR0065 Page 1 of 1 7/7/2020 3:42:50AM